

## **Catalogue card**

# Self-assembly garages for HJ landing areas

GW



File: 2016-08-11

**TECHNICAL SUPPORT**Paweł Ciechanowski
<u>p.ciechanowski@polanik.com</u>

tel. +48 44 646 44 81 tel. +48 44 648 50 89 fax +48 44 646 43 58



### I. General description and use

The garage is designed to protect the landing area which is placed on the platform and sheltered with the waterproof cover outdoors. Main features:

The number of the mobile segments depends upon the volume of the landing area. The garage for the high jump area consists of two mobile segments and the garages for the pole vault landing area consists of three mobile segments.

The specious structure ensures a proper clear space between the inside construction and the landing area, what minimizes the risk of damages while opening and closing the garage.

Each garage segment comes with build-in castoring wheels equipped with height adjustment and swivel lock. Furthermore it has got special handles for easy manoeuvring.

The mobile segments are linked with padlock clams.

Each mobile segment is equipped with rubber gaskets which seal the inside of the garage after closing the padlock clams.

The garage bottom parts are equipped with PCV flaps to protect inside against small animals.













2/6



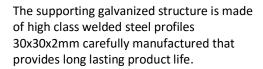
tel. +48 44 646 44 81 tel. +48 44 648 50 89 fax +48 44 646 43 58

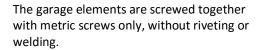


Special pads made of polyethylene foam on the roof edges protect against injuries from accidental collisions with the garage.



The garage sloped roof assures free water and snow outflow.









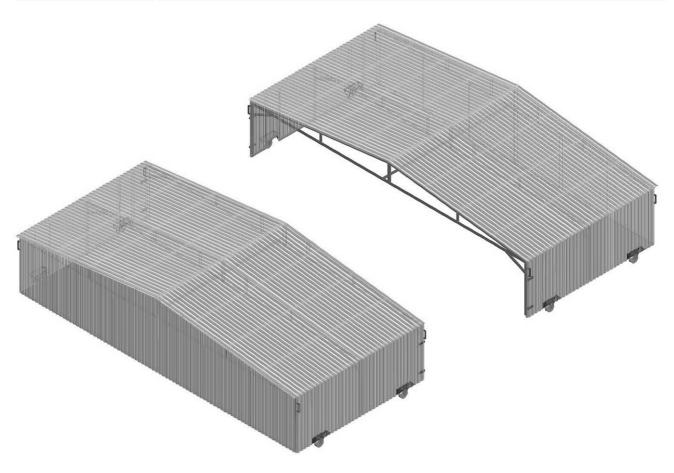


tel. +48 44 646 44 81



## II. Technical specification

Product code	GW	
Selling unit	square metre	
Number of mobile segments	2	
Mobile segment fittings	4 plastic wide castoring wheels with height adjustment and swivel lock, 4 handles, 4 padlock clams, pas bottom PCW pad against small animals	
Roof	sloped, covered with 0,5 mm trapezoidal, aluminium and zinc sheets fastened with screws and rubber washers, garage edge safety PCW pads	
Sides	0,5 mm trapezoidal, aluminium and zinc sheets	
Supporting structure	steel galvanized profiles 30 x 30 x 2 mm	
	6,30 x 4,30 dedicated for W-647	
Inside dimensions [m]	6,30 x 3,30 dedicated for W-636 and W-636-B	
	5,30 x3,30 dedicated for W-536 and W-536-B	
	4 x 3 dedicated for W-435	
Weight [kg] 1 m <sup>2</sup>	40	



tel. +48 44 646 44 81 tel. +48 44 648 50 89 fax +48 44 646 43 58







POLANIK Poland, Życzliwa 11 97-300 Piotrków Trybunalski tel. +48 44 646 44 81 tel. +48 44 648 50 89 fax +48 44 646 43 58 e-mail: info@polanik.com www.polanik.com



#### III. Declaration

1) No. 2016-08-11

2) Issuer's name: POLANIK

Issuer's address: Życzliwa 11, 97-300 Piotrków Tryb.

#### 3) Objects of declaration

No.	Name	Code
1	Self-assembly garage for HJ landing area	GW

4) Technical specification described above is in accordance with the factory's internal engineering standards.

**Additional Information** 

5) Declaration for:

Buyer/Distributor/User

Signed for and in behalf of:

POLANIK 2016-08-11 Piotrków Tryb. (Date and place of issue)

6) Pawel Ciechanowski
Product Manager
.....(Name, function)

(Signature or equivalent authorized by the issuer)